





This stunning 27-storey award-winning building, designed by architects Metropolitan Workshop, is clad in striking green glazed-terracotta tiles. Arranged around a unique triangular core, some of the homes overlook the gently flowing River Wandle, while others offer panoramic views across London.

This spectacular property boasts a master suite with walk-through wardrobe and ensuite shower room, a second spacious double bedroom, large family bathroom and a spectacular triple aspect kitchen reception room with private terrace offering panoramic views across London.

The property further benefits from a gorgeous study with floor to ceiling window providing a stunning backdrop to your home office.

This building is all about views. Its landscaped roof terrace on the 23rd floor offers stunning, uninterrupted views across London, and the indoor residents' lounge with Wi-Fi equipped workspace overlooks the lovely River Wandle. You immediately get a sense of space when entering the double height entrance lobby, where you can also find parcel storage, comfortable seating and working areas. There is plenty of secure cycle storage for everyone, as well as kit lockers and a bike repair station.








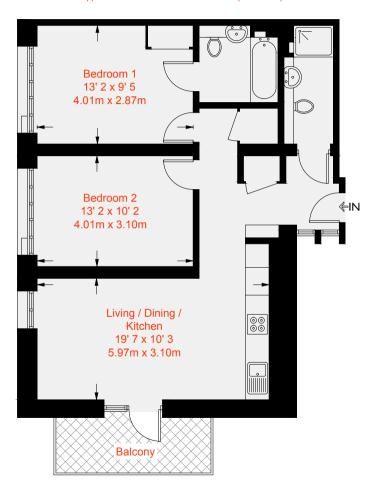


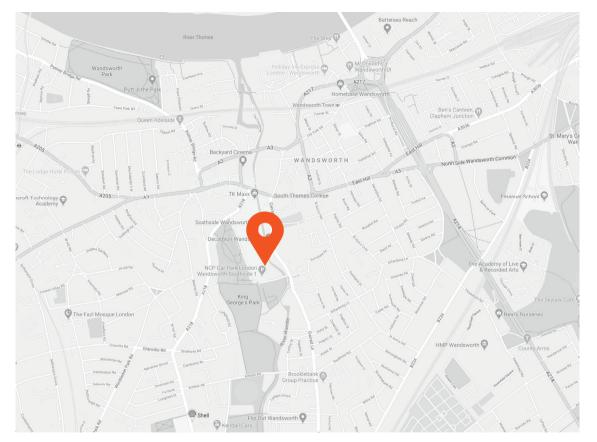










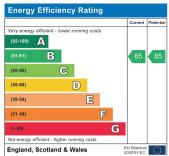


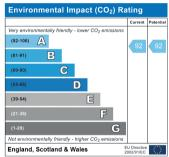
Transport Links

- Wandsworth Town (0.9 miles)

Battersea

⁺44 (0) 20 7801 3400 battersea@aspire.co.uk







This recyclable brochure has been produced in good faith to give a general guide. We have not undertaken a structural survey, nor have we tested the services or appliances. All measurements are approximate and the lease details where applicable must be confirmed by the solicitor. Brochure prepared by Coloubrush.

aspire.co.uk

